



Newcastle Elementary School

Enrollment

Enrollment
2023-24 School Year

461

Low-Income
2023-24 School Year

15.4%

English Language Learners
2023-24 School Year

14.8%

Finance

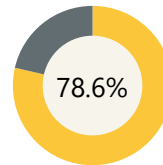
Per Pupil Expenditure
2022-23 School Year



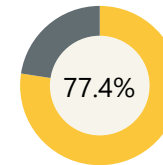
\$17,390

Assessment

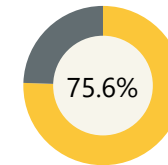
ELA
2022-23 School Year



Math
2022-23 School Year



Science
2022-23 School Year



Growth & Attendance



Have High ELA Growth
2022-23 School Year

44.8%



Have High Math Growth
2022-23 School Year

51.7%



Regular Attendance
2022-23 School Year

87.9%

Educators

Average Class Size
2022-23 School Year



17.7



Teacher Count
2022-23 School Year

38

Percent Teachers with Master's Degree or Higher
2022-23 School Year



86.8%



Teacher Experience
2022-23 School Year

10.7

Some data is not disclosed to protect student privacy and will be represented by N<10. Blank fields indicate no data was submitted to OSPI for this district or school. Due to reporting cycles, the most recent data for each measure may be from different school years. If a measure is blank, there is no data for that organization in the currently reported year.

To see more, visit <https://washingtonstaterreportcard.ospi.k12.wa.us/>

If you have questions or comments, contact ReportCardRedesign@k12.wa.us.