



Catalyst Public Schools

Enrollment

Enrollment
2023-24 School Year

486

Low-Income
2023-24 School Year

46.3%

English Language Learners
2023-24 School Year

Finance

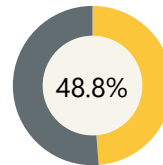
Per Pupil Expenditure
2022-23 School Year



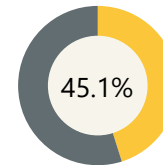
\$15,035

Assessment

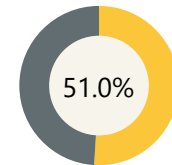
ELA
2022-23 School Year



Math
2022-23 School Year



Science
2022-23 School Year



Growth & Attendance



Have High ELA Growth
2022-23 School Year

31.2%



Have High Math Growth
2022-23 School Year

36.9%



Regular Attendance
2022-23 School Year

73.0%

Educators

Average Class Size
2022-23 School Year



14.4



Teacher Count
2022-23 School Year

29

Percent Teachers with Master's Degree or Higher
2022-23 School Year



41.4%



Teacher Experience
2022-23 School Year

0.0

Some data is not disclosed to protect student privacy and will be represented by N<10. Blank fields indicate no data was submitted to OSPI for this district or school. Due to reporting cycles, the most recent data for each measure may be from different school years. If a measure is blank, there is no data for that organization in the currently reported year.

To see more, visit <https://washingtonstaterreportcard.ospi.k12.wa.us/>

If you have questions or comments, contact ReportCardRedesign@k12.wa.us.